COIL, IC	
46277—	<b>-49845</b> Charger, Battery
HOUSING, THERMOSTAT LWR  39550 SWITCH, WATER TEMPERATURE  39378 THERMOSTAT	<b>42232 (5.0 BCG)</b> BREAKER, CIRCUIT 20A <b>42714 (7.0 BCGD)</b> BREAKER, CIRCUIT 30A
46124 GASKET, THERMOSTAT 46275 HOUSING, THERMOSTAT, UPPER 24907	<b>46334</b> HOSE, THERMO. TO EXCHANGER
ELBOW, I/8NPTx5/I6 HOSE (2)  24306  CAP, PRESSURE I5 PSI	<b>-46336</b> HOSE, MANIFOLD TO EXCHANGER
46926 HOSE, VALVE COVER TO SILENCER	<del>4</del> 7973
	MANIFOLD, EXHAUST <b>42252</b> GASKET, EXHAUST MANIFOLD <b>11471</b> PETCOCK, I/8NPT
	13340 ELBOW, I/8NPT 90°

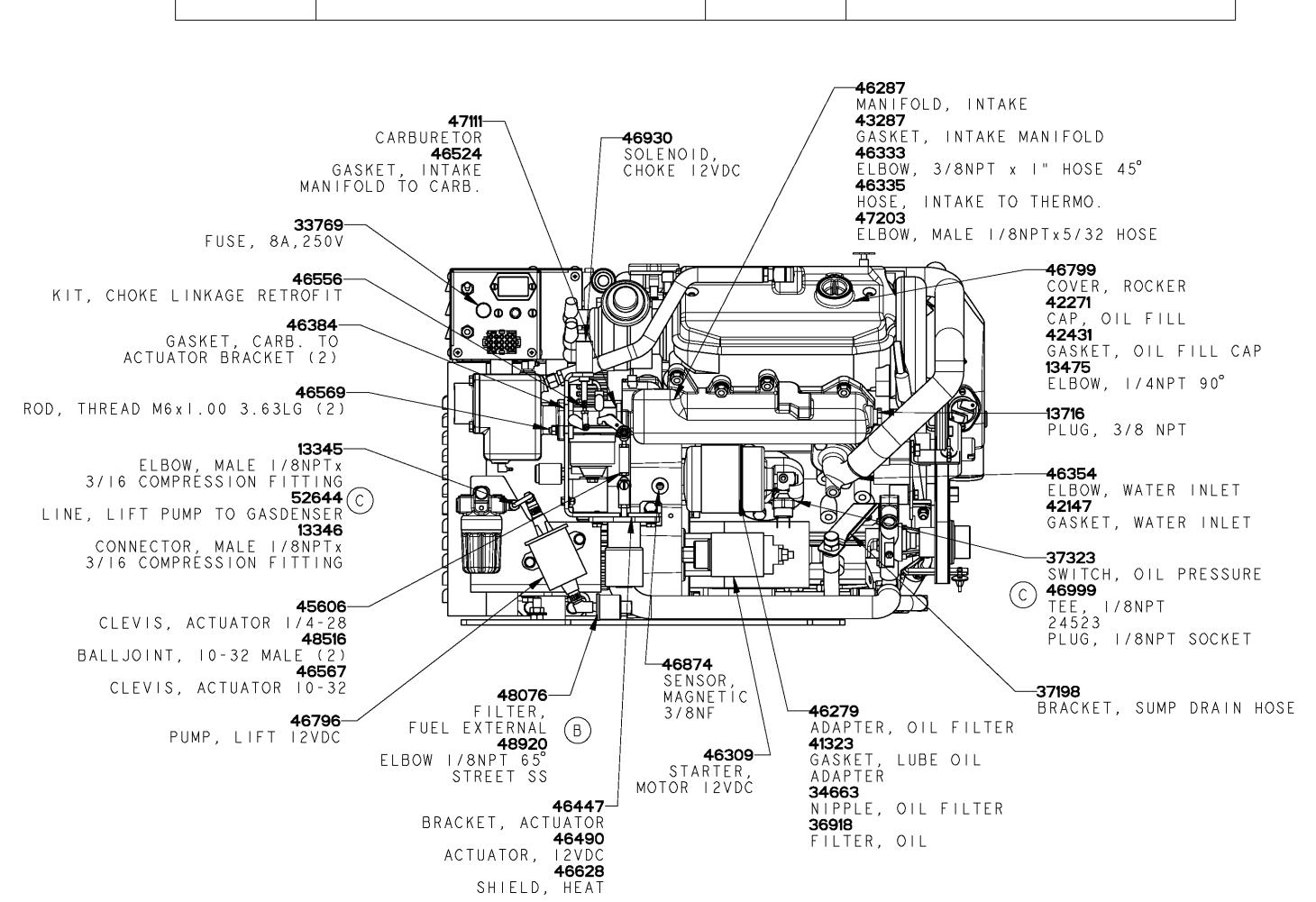
ELBOW, 1/8NPTx5/16 HOSE

PLUG, I/2NPT SOCKET

NIPPLE, I/2NPTxI HOSE (2)

CO NO.	DATE	REV.	REVISION RECORD	AUTH.	DR.BY
5906	1-13 05	Α	BATTERY CHARGER WAS P/N 43096.		GΑ
6036	6-20 05	В	FIX INCORRECT PART NO.; ADD 7.0 BCGD.		GΑ
30 I	1-15 07	С	FUEL LINE 52664 WAS 46572		GΑ
6440	1-16 2008	D	ADDED SERVICE MANUAL 52020; 53847 HOSE WAS 47204		G A

TUNE-UP SPECIFICATIONS					
SPARK PLUG GAP	$0.031\pm0.002$ inches (0.8 $\pm0.05$ mm)				
SPARK PLUG TORQUE	10.8-15.2 ft-1bs				
CYLINDER HEAD TORQUE	43-51 ft-1bs (60-70Nm )				



FAST MOVING PARTS

PART NO.

46272

46983

42388

37323

46723

46461

46968

43912

43809

46796

46622

46623

42026

33043

43649

41150

40078

46874

46930

47002

47003

43071

46309

48261

48262

24977

39378

46124

42688

47107

39550

43060

11885

52020

ISOLATORS

METER, HOUR

MANUAL, OPERATION

OIL PRESSURE SWITCH

OVERSPEED, SHUTDOWN

PUMP, FRESH WATER

PUMP, IMPELLER KIT

PUMP, FUEL LIFT

PUMP, SEA WATER

SENSOR MAGNETIC

SOLENOID, CHOKE

SPARE PARTS KIT A

SPARE PARTS KIT B

SWITCH, START/STOP

VALVE COVER GASKET

WIRE SET, SPARKPLUG

PUMP, SEAL

RECTIFIER

SPARKPLUG

SWITCH, ON

THERMOSTAT

ZINC

STARTER MOTOR

PANEL, REMOTE START/STOP

| PUMP, SEA WATER REPAIR KIT

RELAY 12V DC 30A WITH DIODE

TANK KIT, COOLANT RECOVERY

THERMOSTAT MOUNTING GASKET

WATER TEMPERATURE SWITCH

WATER INJECTED EXHAUST ELBOW KIT

MANUAL, SERVICE 5BCG/A, 7BCGC/D

REMOTE LUBE OIL FILTER

DESCRIPTION

PANEL, GENSET CONTROL (5.0 BCG)

PANEL, GENSET CONTROL (7.0 BCGD)

DESCRIPTION

SILENCER, INTAKE

BELT, WATER PUMPS

CAPACITOR 25MFD (5.0 BCG)

CAPACITOR 35MFD (7.0 BCGD)

CIRCUIT BREAKER 20AMP (5.0 BCG)

CIRCUIT BREAKER 30AMP (7.0 BCGD)

BATTERY CHARGER

BELT GUARD

BELT, TIMING

CARBURETOR

DIPSTICK

CAP, PRESSURE

DGGENSET WIRE

DISTRIBUTOR

DISTRIBUTOR CAP

DISTRIBUTOR IGNITER

EXHAUST TEMPERATURE SWITCH

FILTER, FUEL - O RINGS

DISTRIBUTOR ROTOR

FILTER, LUBE OIL

GASKET SET, COMPLETE

GASKET, WATER INLET

GOVERNOR CONTROLLER

HEAT EXCHANGER END CAP

HEAT EXCHANGER GASKET

GASKET, CARB. TO INTAKE

GASKET SET, UPPER

FUSE 30 AMP

GASKET, HEAD

GASKET, OIL PAN
GOVERNOR ACTUATOR

HEAT EXCHANGER

HOSE, OIL DRAIN

IGNITION COIL

FUSE 8 AMP

PART NO.

46453

49845

46425

46813

43036

24306

46875

49627

47111

42714

46876

48810

42488

43059

43053

43050

32923

47006

36918

43634

33769

47005

47004

46524

43029

42020

46490

46945

47106

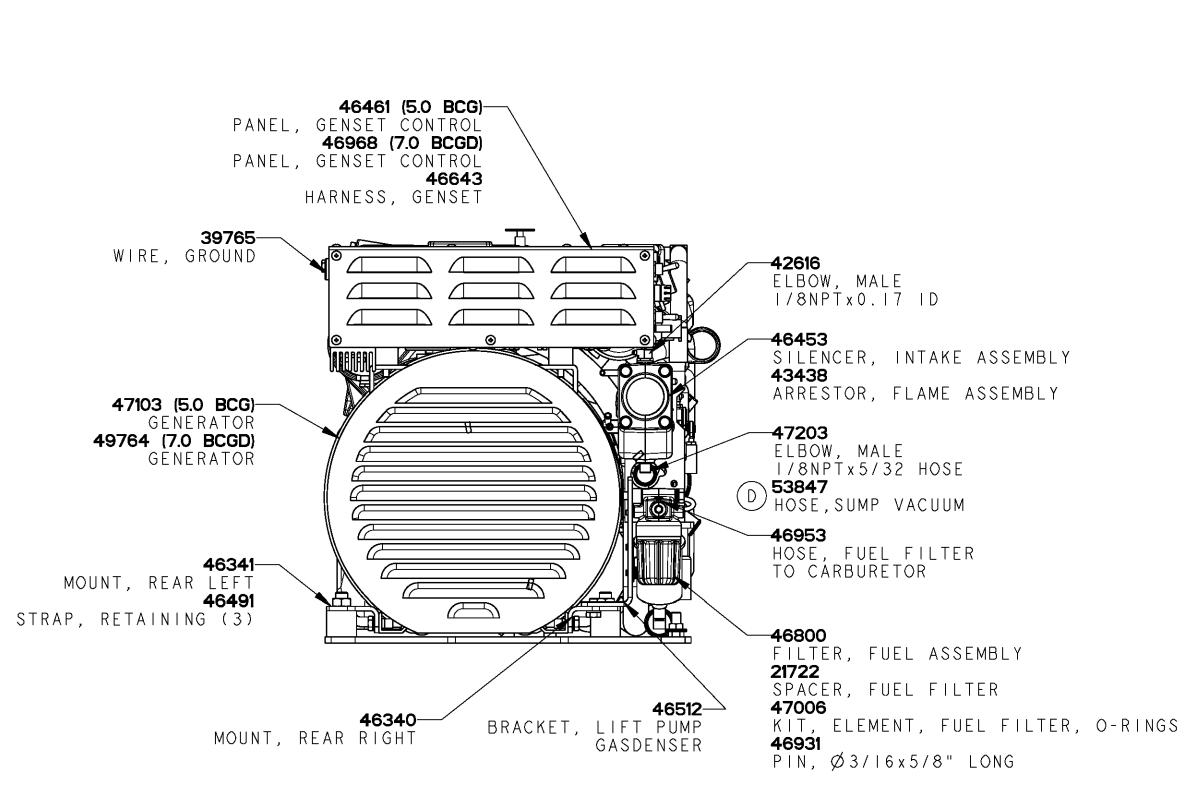
47007

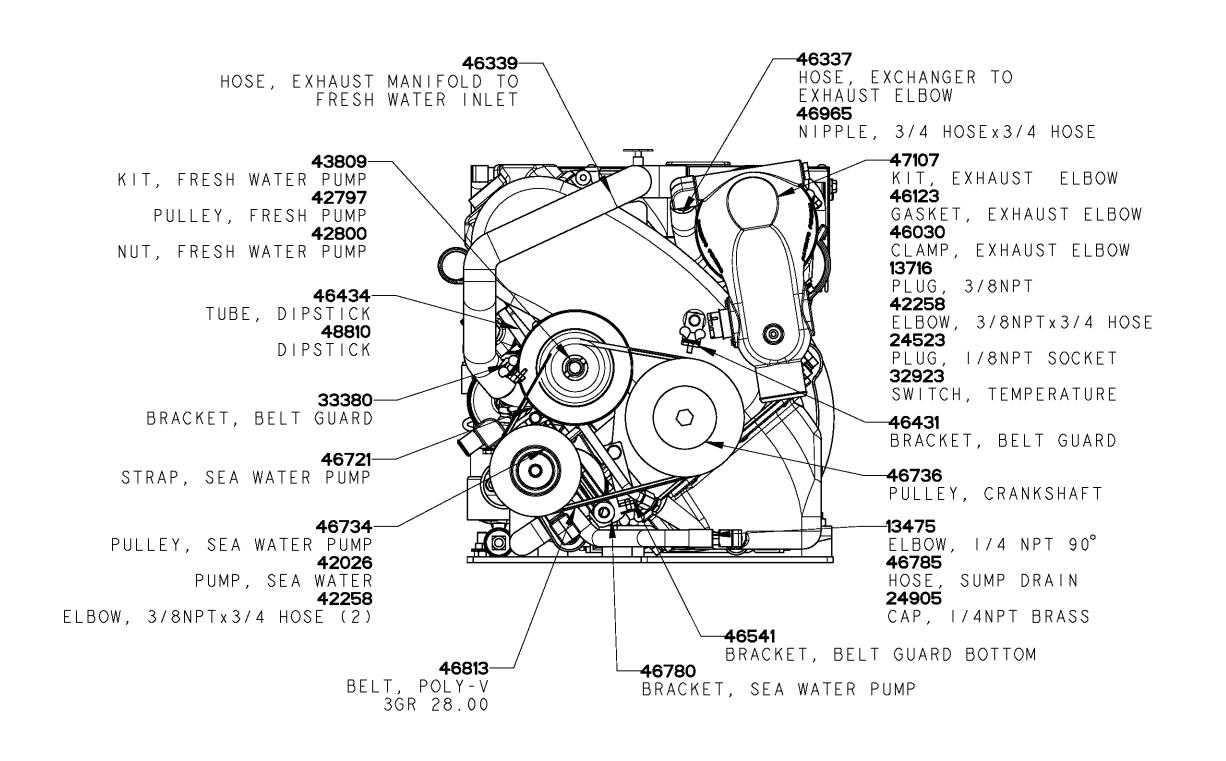
46519

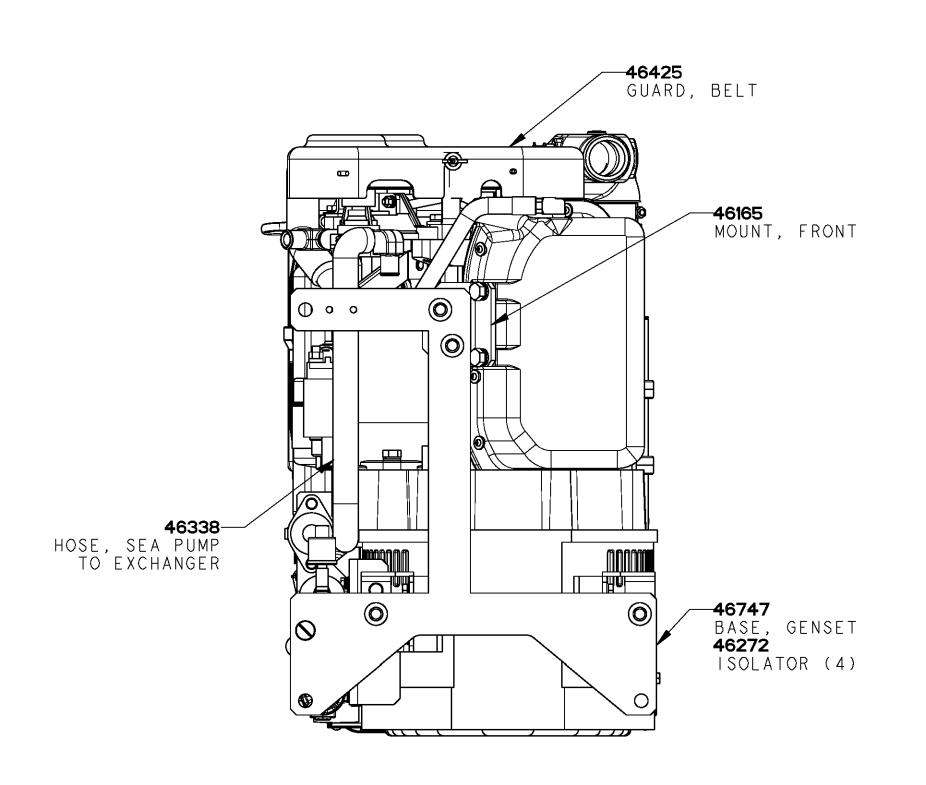
46785

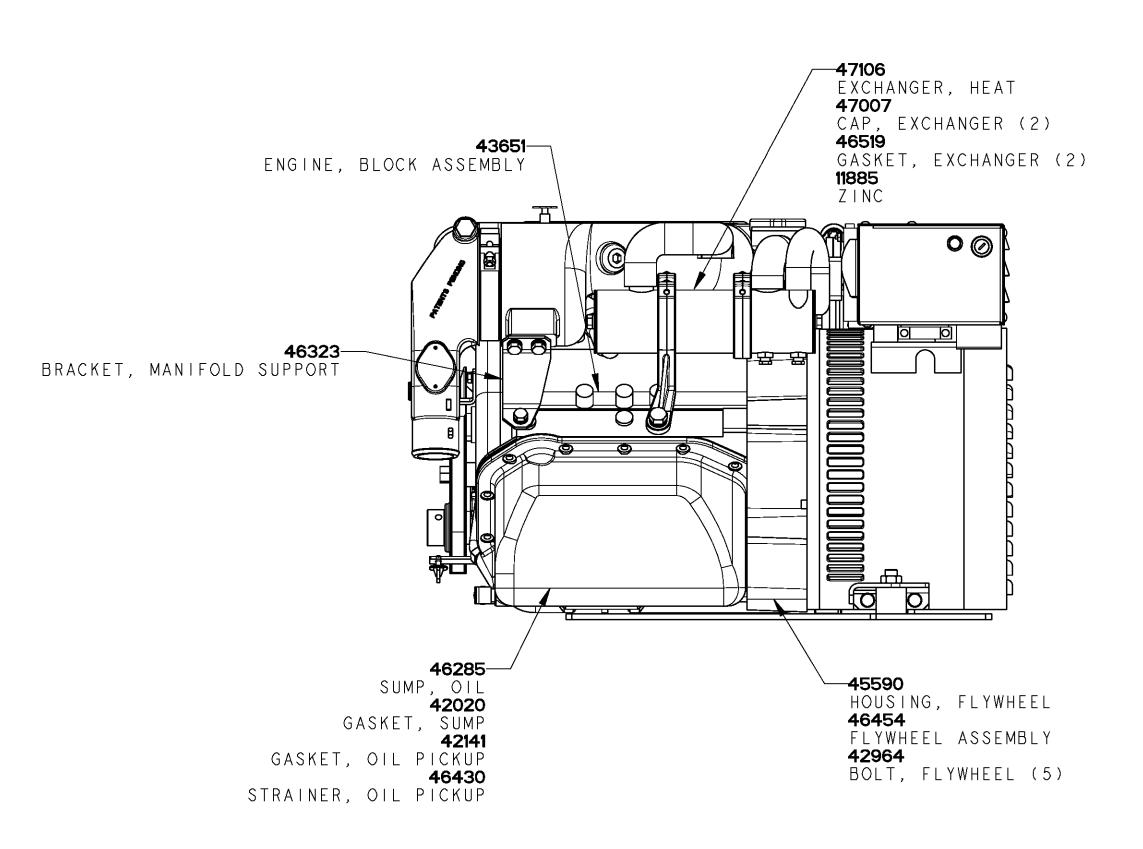
42520

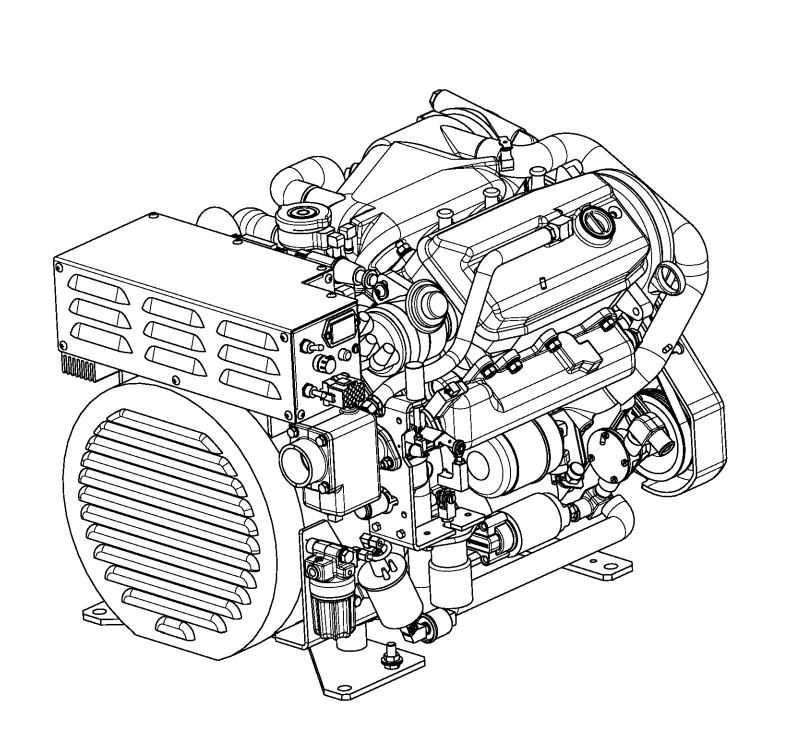
43005











TOLERANC	es Impote		<u> </u>		<u> </u>
(UNLESS OTHERWISE I		· · · — — ·	. —	ORPORATI . 02780	ON
INCHES MILL .XX	IMETERS TITLE ± 1.0 ± .5 ± .13	T 5.0	BCG /	7.0 BCGD	
FINISH §3/	DRAWN BY GA	DATE 26/F	eb/03	MATERIAL:	
DIMENSIONS	APPROVED BY	DATE			
	SCALE 0.250	SIZE	DRAWING NUI	MBER	REV.
(WHEN APPLICABL	E) SHT.   OF	E	4	8039	D